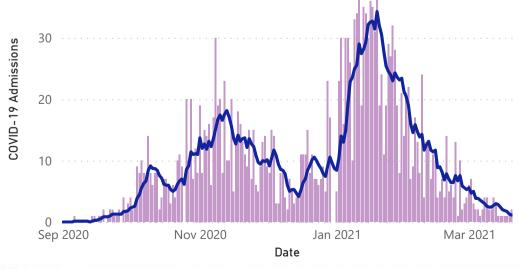
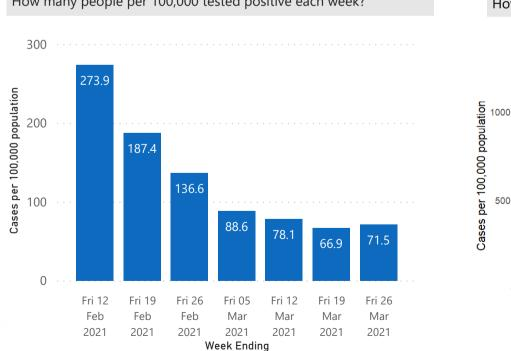
Walsall Council Potential Symptoms & Confirmed Cases

Walsall Confirmed Cases Walsall Daily Confirmed Cases COVID-19 cases within Walsall How many daily confirmed cases have been recorded in Walsall since September 2020? ● Confirmed cases ● 7-day average ● Call ● Online Per 100.000 300 population Cases 25,293 Total: 400 8,859.9 200 **Confirmed Cases** Contacts 189 Per 100,000 200 Cases population 100 **Previous 7** 204 71.5 days: 0 Sat 13 Feb Oct 2020 Dec 2020 Feb 2021 Mar 2021 Sep 2020 Nov 2020 Jan 2021 2021 Cases as of: 26 Mar 2021 Date Walsall COVID-19 Hospital Admissions Walsall Cases per 100,000 population How many COVID-19 related hospital admissions per day? How many people per 100,000 tested positive each week? COVID-19 Admissions • 7-day average 300 40 St S 10000



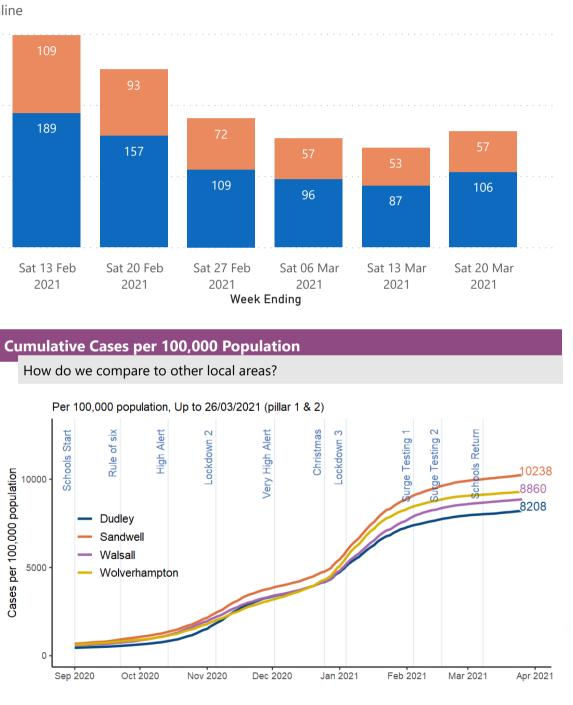


If you need any help or advice please contact our Health Protection Team:

Email: walsall.healthprotection@nhs.net

COVID-19 Triages: Weekly 999/111 Calls & Online

How many calls & online assessments for potential symptoms?



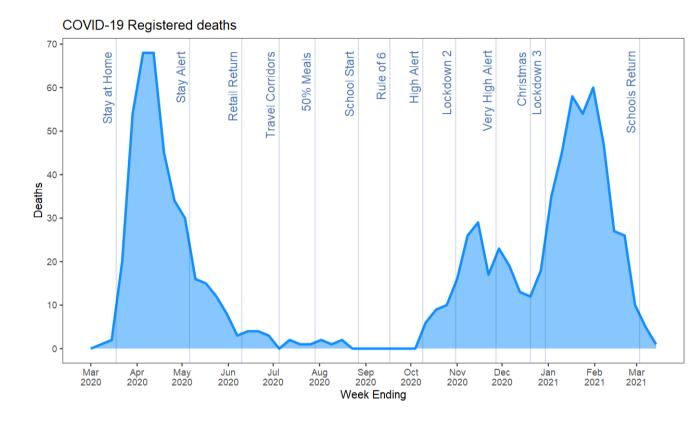
Data Sources: PHE Coronavirus Tracker, NHS Digital

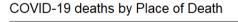
Tel: 01922 658065

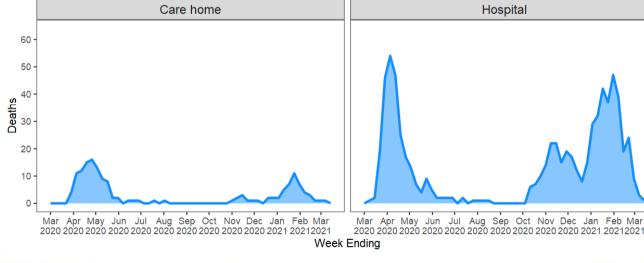
Mortality data is provided by the ONS & derived from Death Certificates where COVID-19 has contributed to, or been the primary cause of death. There can be up to a two week lag prior to release of new data.

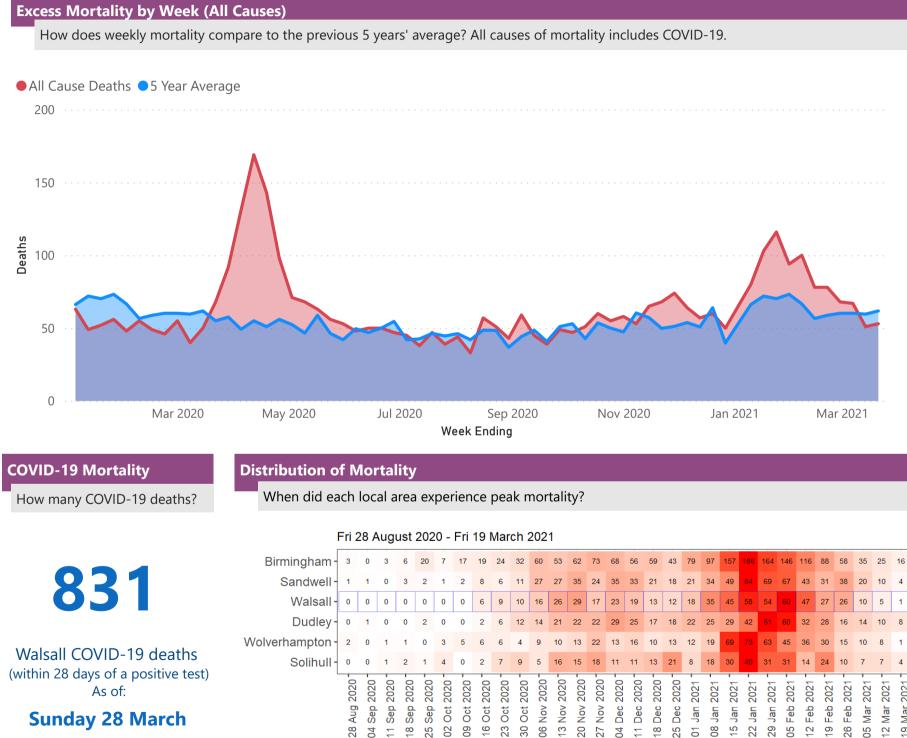
Distribution of Mortality by Week

When did most COVID-19 registered deaths occur & how have they fluctuated over time?









If you need any help or advice please contact our Health Protection Team:

	17	19	24	32	60	53	62	73	68	56	59	43	79	97	157	186	164	146	116	88	58	35	25	16
	2	8	6	11	27	27	35	24	35	33	21	18	21	34	49	84	69	67	43	31	38	20	10	4
	0	6	9	10	16	26	29	17	23	19	13	12	18	35	45	58	54	60	47	27	26	10	5	1
	0	2	6	12	14	21	22	22	29	25	17	18	22	25	29	42	61	60	32	28	16	14	10	8
	5	6	6	4	9	10	13	22	13	16	10	13	12	19	69	73	63	45	36	30	15	10	8	1
	0	2	7	9	5	16	15	18	11	11	13	21	8	18	30	40	31	31	14	24	10	7	7	4
	09 Oct 2020 ⁻	16 Oct 2020 [–]	23 Oct 2020 ⁻	30 Oct 2020 ⁻	06 Nov 2020 ⁻	13 Nov 2020 ⁻	20 Nov 2020 ⁻	S 27 Nov 2020	a 04 Dec 2020	pu 11 Dec 2020 ⁻	bui 18 Dec 2020 ⁻	25 Dec 2020 ⁻	01 Jan 2021 ⁻	08 Jan 2021 -	15 Jan 2021 ⁻	22 Jan 2021 ⁻	29 Jan 2021 ⁻	05 Feb 2021 ⁻	12 Feb 2021 ⁻	19 Feb 2021 ⁻	26 Feb 2021 ⁻	05 Mar 2021 ⁻	12 Mar 2021 ⁻	19 Mar 2021

Data Source:s PHE Coronavirus Tracker, ONS Weekly Registered Deaths

Tel: 01922 658065